Avery Weigh-Tronix

ZK840

PRECISION SCALE



ZK840 6" (150mm) round platter with draft shield



with column and stack light

parts counter with built-in inventory control

Fully programmable

Technical Specification

DESCRIPTION

The ZK840 is a touch-screen fully programmable, configurable, high resolution Quartzell™ digital bench scale designed to meet a range of industrial applications from warehouse, production lines, kitting stations, quality assurance to laboratory environments.

Out of the box, this high precision scale is preprogrammed to be a dedicated high resolution parts counter with built-in inventory control. The ZK840 also has a wide range of dedicated applications available, including:

- > High precision general weighing
- Counting
- Checkweighing
- Pick list kitting
- Grading
- Percentage recipe formulation
- > Filling
- > Balance and density weighing

The ZK840 is designed to work within most inventory management applications. A wide range of stored data can be accessed quickly from its fully configurable database.

World class count accuracy

Fast and reliable, this digital parts counter / weighing platform provides outstanding count accuracy of over 99.75% for parts weighing, from as little as 10 mg

through to much heavier items. The unique modular base and indicator combination uses our robust BSQ Quartzell bench base with up to 1 billion internal count resolution and 1100% overload protection.

Display main features

Designed to communicate a vast range of operator data on its large easy to read 5.3" x 2.75" dot graphic display, the ZK840 has been specially designed to aid the operator by providing more comprehensive graphical data representation. These on-screen images and prompts aid the operator in filling or recipe formulation mode, or on a quality control line.

Fitted with a range of time saving sampling and process routines the ZK840 can easily be adapted to meet most customer applications.

Product connectivity

With a full range of ports, the ZK840 can be connected to a wide array of devices from PCs and printers, to scanners, remote displays, additional bases, external light stacks or memory cards. Ethernet (TCP/IP), RS232, USB, built-in I/O and external I/O relays are available, with the option to extend the number of ports for additional flexibility.

OPERATING APPLICATIONS

Applications

Can be downloaded from Ztools library by a fully trained technician. All ZM615 Lua applications can also be used within the ZK840 subject to allowable keys on the ZK840 being available. If any of these keys are required, a small Lua program modification will be required to remap key location

Available Applications

ZK840 Counting application with built-in database and inventory control

ZK840 Checkweighing with built-in database, QA messaging and average checkweighing ZK840 Grading with built-in database, 10 grading points, positive and reverse grading ZK840 Pick list kitting with built-in database, with up to 25 different parts per assembly kit

ZK840 Balance, 16 units of measure, GLP, percentage weighing, percentage recipe mixing, density formulation,

high resolution mode.

Display Screens

Display screens have been designed to be simple and easy to follow with step by step prompts Visual display aids under over and accept can be set to graphically show when the actual counted parts targets is reached





Average Checkweighing

ZK840 0.00000 kg SETUP (ĵ)

ABC123-987654

Checkweighing



Counting







Grading

Balance

Operator Keys

Subject to configuration, basic keys being: zero, tare, print, units of measure Advanced keys: recall, operator I.D., setup, abort

THE COUNTIN

Database Storage

Will hold around 1000 typical PLUs internally, or around 3500 PLUs if installed with a Micro SD card. However turning on data fields other than the standard ones will reduce the amount of internal PLU storage space. External databases are available with the use of PLU Lookup which will allow multiple scales to easily communicate with a centrally PC stored database. Ideal for inventory control counting scale applications



Database Fields

ZK840 Database has been designed to be very flexible and can be used with a wide range of applications from counting, checkweighing to grading and recipe formulation

provides wide viewing angles and high brightness. Pre-defined or customer operator messaging, user prompts and graphics can be displayed on screen. A mode selection in supervisor mode allows the image to be displayed in reverse

for applications that would benefit from dark characters with a clear/light contrasted background

Designed with hundreds of predefined data fields that can be turned on or off subject to the data being stored

Most commonly used data fields (subject to application)

- > PLU Part number Alphanumeric (20 characters)
- Description (3 lines) Alphanumeric (40 characters)
- Lot /location
- Piece weight
- Tare weight
- > Stock on hand
- Target weight
- Upper and lower count limit
- Upper and lower weight limit
- Grading points
- Assembly PLUs

Security Control	Database is password protected to limit access and control by the operator			
Database Backup	Designed to allow easy database backup and retrieval by means of FTP or by using a USB memory stick in one of the side USB ports. Backup is password protected			
Programmable Language	Avery Weigh-Tronix Lua (all applications are fully configurable)			
Base Compatibility	Supplied connected to one BSQ base as standard (local base)			
Maximum Number of Bases Allowed	Allowed five (one local BSQ base, two remote BSQ and two analog platforms). Can link to a second and third BSQ by utilizing each RS232 port Can also link to two analog remote bases by installing two optional 5 VDC excitation analog base cards within the ZK840 indicator (each analog card can run up to six 350 ohm load cells) All bases can run independently to each other, so if one fails the remaining bases will continue to operate			
Units of Measure	Four active choices (Kilograms, Ounce, Gram, Pounds, Pound/Ounce, Custom)			
Base Construction	High resolution Quartzell mounted inside a robust aluminum die-cast clamshell BSQ base with 1100% overload and shock load protection ZK840 indicator is protected inside a tough ABS indicator housing that is most commonly mounted to the front of the BSQ base. This ZK840 indicator can also be easily removed for wall, deck or column mounting and will connect to the same indicator brackets as used on the ZK830. Maximum distance for the indicator to work away from the base is 50 ft (15m)			
Indicator Display	Touch screen with protective screen cover. Display type is an Improved Super Twisted Nematic (ISTN) Graphic Display 5.3" x 2.75" (135mm x 70mm): the green illuminated with black background 320 x 160 pixel display			





Operator Keys	ZK840 uses a touch screen display with six metal domed keys with audible feedback (Sample ,Tare, Zero, Setup and two custom keys)	
Indicator to Base Communications	Local BSQ base connection: one dedicated RS232 connection using a keyed RJ45 connector found on the rear of the ZK840 indicator Second and third BSQ bases: to be wired in through the RS232 communication ports (found on the rear of the ZK840 indicator) (SMA, 115200, eight data bits, none, one stop bit) Remote analog base: wired into one of the analog base connectors. Requires optional 5V excitation card fitting per base	
BSQ Base Port	One dedicated RJ45 keyed socket for connecting ZK840 indicator to local BSQ base	
Power Jack	Two 12-36V DC power socket found on the rear of the BSQ base or on the rear of the ZK840 indicator. This allows the base or indicator to be powered from any 12-36V DC power source	

ZK840 PRECISION SCALE Technical Specification

Power Options	100V to 240V AC 50/60 Hz switch mode power supply mounted to the rear of the base Base can be powered using either a 12 to 36 VDC power jack on the rear of the base or to the rear of the indicate			
Battery Power Option	NiMH rechargeable battery option to give up to nine hours of continuous usage or ZQ remote battery option gives up to eleven hours continuous usage			
ZK840 CONNECTIVITY OF	PTIONS			
Remote Inputs	Three TTL or voltage free logic level inputs can be received for basic key functions or application program event to 128 extra I/O by using the external expansion box / cards with external I/O cards and SSCU8 boxes)			
Standard Outputs	Three outputs can be used for system variable set points or in combination with application program events (up to 128 extra I/O by using the external expansion box or cards with external I/O cards and SSCU8 boxes)			
Serial Ports	(2) Two serial ports: Comm 1 RS232 full duplex with handshake Comm 2 RS232 full duplex Manual and auto print function Printer and scanner can share one RS232 port, with a custom application Supports SMA, ENQ and NCI command response protocols and broadcast Supports BSQ digital bench bases Supports external expansion box for allowing other external option cards			
USB /VCP (device)	PC Connection (uses one of the RS232 ports)			
USB Host	 (2) Two USB host ports (found on the side of the indicator) can be used for: USB flash memory Remote USB keyboard Scanner Printer 			
Ethernet	The Ethernet port can be configured to support ten independent devices. It supports DHCP, UDP Sockets, TCP/IP (client or server), embedded web server, email, SMA, NCI, FTP, ENQ and Broadcast. Fieldbus Ethernet/IP™ and Modbus-TCP			
Expanded Memory	Internal expanded data storage can hold up to 4GB extra storage data, ZK840 has one Micro SD slot that is compatible with most Micro SD cards from 4GB to 32GB ideal for: Database expansion USB port expanded buffer space Audit trail data storage capability Can be used for storing a wide range of Distributor installed applications			
Analog Scale Ports	Two analog base ports (green connector) only active when optional 5V analog cards are fitted			
Internal Options Cards	Maximum of two option cards can be installed inside the ZK840 indicator Options are as follows: Scale Input 5 VDC excitation card (maximum two) Wireless (Ethernet) internal kit: 802.11b/g wireless data communications kit with antenna			
External Option Expansion box /card	With the use of an RS232 external option expansion card / box this now allows up to two extra option cards to be installed (each external option expansion box /card will use up 1 RS232 port) Analog output kit Current Loop/RS485/RS422 kit USB device kit External I/O interface kit (only one I/O card per expansion card / box, must be on top) DC Output card (4 Output optically isolated relays 3-60 VDC @ 2A) DC Input card (4 Inputs 4-30 VDC) AC Output card (4 Output optically isolated relays 20-240 VAC @ 1A) AC Input card (4 Inputs 120-240 VAC)			
Other Options	 USB keyboards Draft shield (1-10 lb /1-5kg only) Printer Scanners Underhook (1-10lb/1-5kg, 2-10lb/1-5kg, 70lb/35kg - 9" x 12" base only) Columns 15" & 23" high Desk and wall brackets Stack lights Ball top (12" x 14" base only) Battery option ZM-OPTO Provides 3 inputs and/or 3 outputs, external OPTO22 G4 interface modules 64G Micro SD card 			



MAIN CAPACITIES AND RESOLUTIONS AVAILABLE

Weigh Platter Size	Non Legal for Trade 100,000d	Legal for Trade 10,000d NTEP	Non Legal for Trade 100,000d	Legal for Trade OIML 10,000d	
6" dia (156mm)	1 lb x 0.00001 lb	1 lb x 0.0001 lb	500 g x 0.005 g		
6" dia (156mm)	2 lb x 0.00002 lb	2 lb x 0.0002 lb	1000 g x 0.01 g	1000 g x 0.1 g	
6" dia (156mm)	5 lb x 0.00005 lb	5 lb x 0.0005 lb	2000 g x 0.02 g	2000 g x 0.2 g	
6" dia (156mm)	10 lb x 0.0001 lb	10 lb x 0.001 lb	5000 g x 0.05 g	5000 g x 0.5 g	
9"x 12" or 12"x 14" (230 x 305 or 305 x 350mm)	10 lb x 0.0001 lb	10 lb x 0.001 lb	5000 g x 0.05 g	5000 g x 0.5 g	
9" x 12" or 12" x 14" (230 x 305 or 305 x 350mm)	25 lb x 0.0002 lb	20 lb x 0.002 lb	10 kg x 0.0001 kg	10 kg x 0.001 kg	
9" x 12" or 12" x 14" (230 x 305 or 305 x 350mm)	50 lb x 0.0005 lb	50 lb x 0.005 lb	25 kg x 0.0002 kg	20 kg x 0.002 kg	
9" x 12" or 12" x 14" (230 x 305 or 305 x 350mm)	70 lb x 0.001 lb	70 lb x 0.01 lb	35 kg x 0.0005 kg	35 kg x 0.005 kg	
12" x 14" (305 x 350mm)	100 lb x 0.001 lb	100 lb x 0.01 lb	50 kg x 0.0005 kg	50 kg x 0.005 kg	
12" x 14" (305 x 350mm)	175 lb x 0.002 lb	175 lb x 0.02 lb	80 kg x 0.001 kg	80 kg x 0.01 kg	
Bass Cine and Conseiter	1				

1 lb to 2 lb (500 g to 1 kg) Max 9" x 12" with 6"(156mm) diameter weight platter Base Size and Capacity

2 lb to 10 lb (1 kg to 5 kg) Max 9"x 12" with 6"(156mm) diameter weight platter

10 lb to 70 lb (5 kg to 35 kg) Max 9" x 12"(230mm x 305mm) 10 lb to 70 lb (5 kg to 35 kg) Max 12" x 14"(305mm x 350mm) 70 lb to 175 lb (35 kg to 80 kg) Max 12" x 14"(305mm x 350mm)

Digital Filtering Three digital Harmonizer™ filters stored within the indicator with adjustable average, constant and threshold filter settings

Time and Date Battery backed up time/date/year (12 hour or 24 hour format) Calibration Up to 10 points of calibration, stored within the ZK840 indicator

Display Rate 100Hz

Non Legal for Trade

100,000 divisions center of pan, stable room temperature

Up to three range multi interval or multi range can be configured for non legal for trade applications Resolution

Legal for Trade 10,000 divisions class III (single or 3 multi interval or Multi range) Remote analog base NTEP 10,000d (EC/OIML

Resolution 6000d)

Meteorology Data Stored within the ZK840 indicator

Readability Can be set up to display up to 3,500,000 divisions Internal Resolution 1 billion counts (1.000.000.000 internal counts)

Load cell Technology High accuracy digital Quartzell transducer 1100% overload protection

Corner Loading Spring breakaway system is activated at 120% full capacity or 60% corner only load

Recommended Minimum Piece Weight by Base Type (Sample Size of 50)

2 lb (1kg) min piece weight: 0.000004 lb (2 mg) min sample weight: 0.00022 lb (0.1 g) 10 lb (5kg) min piece weight: 0.000022 lb (10 mg) min sample weight: 0.0011 lb (0.5 g) 70 lb (35kg) min piece weight: 0.000154 lb (70 mg) min sample weight: 0.0077 lb (3.5 g) 175 lb (80kg) min piece weight: 0.000352 lb (160 mg) min sample weight: 0.0176 lb (8 g)

Count Accuracy Fully configurable up to 99.5% subject to environment and component size being sampled

Filter Setting Controlled within the ZK830 indicator

Creep 0.001% of 100,000 divisions over a 30 minute period or 0.0005% of 200,000 divisions over a five minute timespan

Minimum Recommended Non Verifiable Division Size 0.000001 lb (0.0005 g) for the 2 lb (1 kg) BSQ base 0.000005 lb (0.002 g) for the 10 lb (5 kg) BSQ base 0.00002 lb (0.01 g) for the 70 lb (35 kg) BSQ base 0.00005 lb (0.02 g) for the 175 lb (80 kg) BSQ base

Division Size (Class III) 0.0005 lb (0.1 g) for the 2 lb (1 kg) BSQ base (10,000d approved)

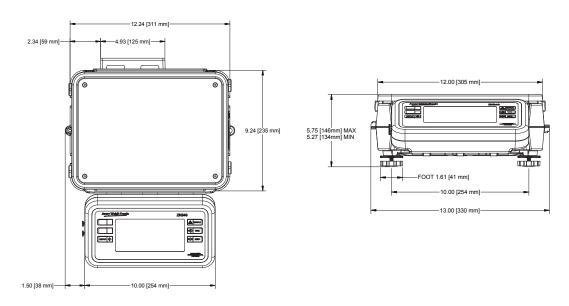
> 0.00116 lb (0.5 g) for the 10 lb (5 kg) BSQ base (10,000d approved) 0.002 lb (1 g) for the 70 lb (35 kg) BSQ base (10,000d approved) 0.005 lb (2 g) for the 175 lb (80 kg) BSQ base (10,000d approved)

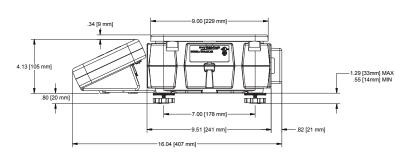
IP Rating Designed to meet IP42

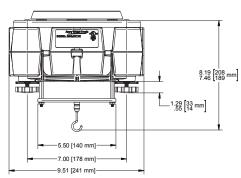
Carry Handles Carry handles allow this scale base to be easily carried around 41° F to 104° F / +5° C to 40° C (approvals) at 10 to 90% humidity **Operating Temperature** -4° F to 140° F / -20° C to 60° C (industrial) at 10 to 90% humidity

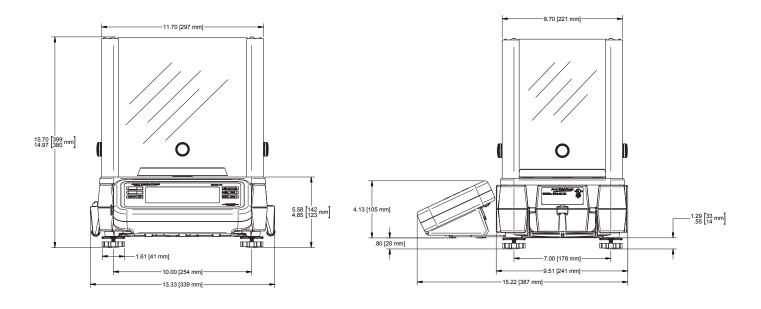
Foot Adjustment Water resistant anti-slip rubber foot with finger grip locking ring to allow up to 0.75" (19 mm) height adjustment

DIMENSIONS 9" x 12"

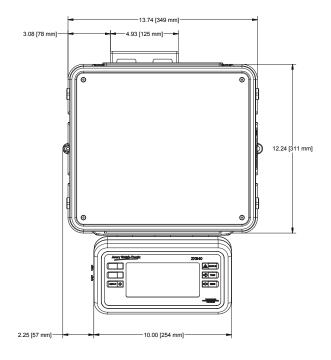


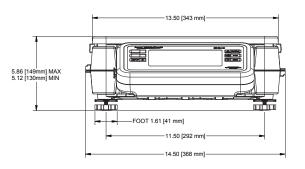


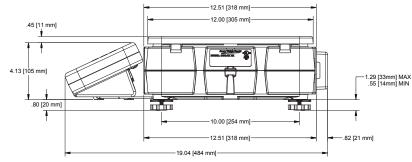




DIMENSIONS 12" x 14"







Approvals

NTEP 10,000d single range of 3 range MI /MR Measurement Canada 10,000d OIML 10,000d, EC 10,000d single range* UL/c-UL-US, CE, RoHs, RCM approved*



Measurement Canada Approved





Avery Weigh-Tronix

www.averyweigh-tronix.com

– Avery Weigh-Tronix is an ITW company

